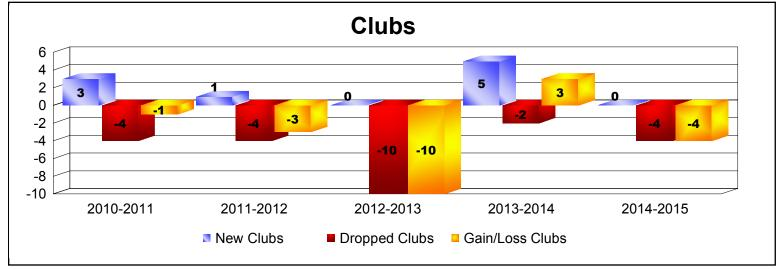
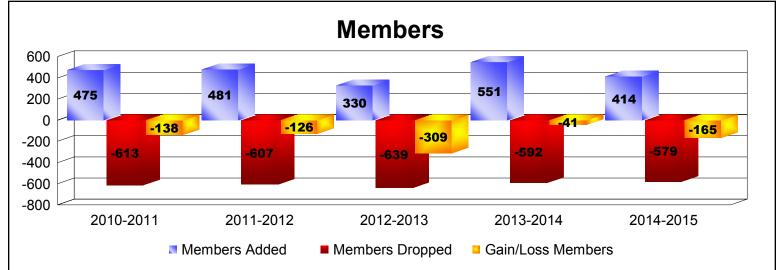
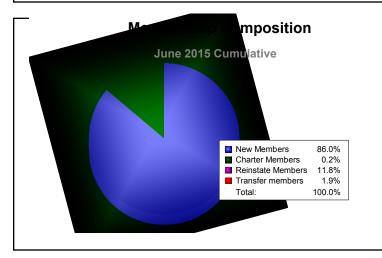
District 108 YA

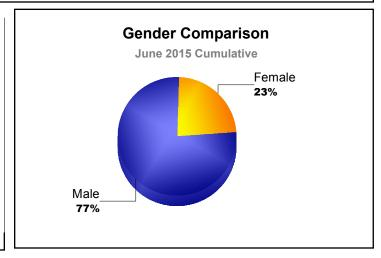
As of June 2015 Cumulative

Year	New Clubs	Dropped Clubs	Gain/ Loss Clubs	New Members	Charter Members	Reinstate Members	Transfer Members	Total Member Added	Total Members Dropped	Gain/ Loss Members
2010-2011	3	-4	-1	327	68	67	13	475	-613	-138
2011-2012	1	-4	-3	343	23	46	69	481	-607	-126
2012-2013	0	-10	-10	289	0	19	22	330	-639	-309
2013-2014	5	-2	3	337	159	36	19	551	-592	-41
2014-2015	0	-4	-4	356	1	49	8	414	-579	-165
Average	2	-5	-3	330	50	43	26	450	-606	-156









MBR0065 Page 1 of 1 7/23/2015 9:08:55AM